FREE <u>AUTORESPONDER</u>

A guide to getting an autoresponder absolutely free

freedowonload.blogspot.com



LOGC

CONTENTS

Introduction

step 1

step 2

step 3

step 4

Step 6

Step 7

Step 8

Step 9

Conclusion



WELCOME!

Freedowonload.blogspot.com

Autoresponders can be expensive if you are just starting out in the field of internet marketing. But as you know conversions are extremely high and profitable if you can successfully build a good email list. This ebook shows you a blackhat way to get a good autoresponder absolutely free which you can use for any purpose you want

But before we move on to the actual method. I would like a word about my website **freedowonload.blogspot.com**. I have made it such that you can get, **absolutely free**, the latest **working blackhat marketing tricks, tips and hacks** for which you will have to pay at least 30 dollars and upwards in other websites and forums. The **next page** will show you some of the **awesome ebooks** written by **freedowonload.blogspot.com bsolutely free**. **No surveys No bullshit**, that's a promise. **Optionally**, If you have enjoyed the ebook and find it useful, You can **support the author** by **joining the free offer** given at the **end of this book**.

> Download awesome blackhat ebooks only at freedowonload.blogspot.com



Other Books By Blackhatshortcuts.com

Get Unlimited Fiverr Gigs Free Get Unlimited Backlinks Free Get Unlimited Google Pass Proxies Free Send Unlimited Mass Emails Free Download Any Udemy Course Free Get Unlimited Free Trial Of Any Software Get Free Auto Responder

And many more...

Social Media Books By freedownload.blogspot.com

Get Unlimited Facebook likes Free Get Unlimited Twitter Followers Free Get Unlimited Instagram Likes Free Get Unlimited Youtube Views Free Get Unlimited Pinterest Followers Free Get Unlimited Addmefast Points Free

And many more...

Download awesome blackhat ebooks only at freedowonload.blogspot.com



_Click Here to go to **Freedowonload.blogspot.com** and Download All ebooks and Lots of awesome stuff **ABSOLUTELY FREE!**

More Coming Soon!

Download awesome blackhat ebooks only at freedowonload.blogspot.com Step

	Step Three	
ZNZ Promotions		Step Three Sign up to create your own capture page on instantmoneynetwork.com
Create Account @	trol Panel	Your username will be part of your sit address name, so for example if you username is "signup." your site name will be instantmoneynetwork.com/signup.
Address	Ti is decidenation to field to even your personal capter page.	Your Instant Rewards ID# are the numbers at the end of your referral links. Each site has a different referra ff. You can get your referral # from the status tab section of each site. Statter - 60 - Paypel - Games - Easy
Cito State State Zipcode Country Ubormanie > Ventification SEESCITO	Setup Free Attiliate	step 3 vid final
Elapse to the <u>Tarent & Constrant</u> Create Account		

Go to this site: <u>Click Here....and</u> click where it says "Click Here"







Replace text here with the title of this chapter.



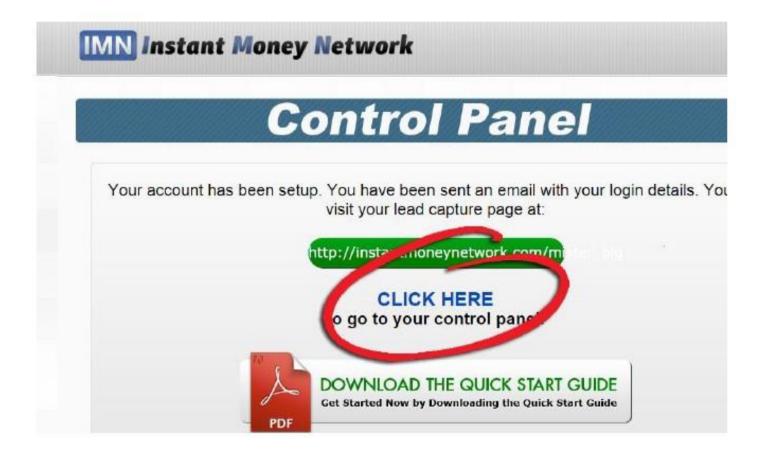
Fill out the form (doesn't really matter if the info is fake or not) and click "Create Account" ...and even though my info is fake, I didn't want anyone to get the details I use (it took me some time to come up with the perfect identity =])

Just put whatever digits for your ID#s (i just used the hollywood zipcode)





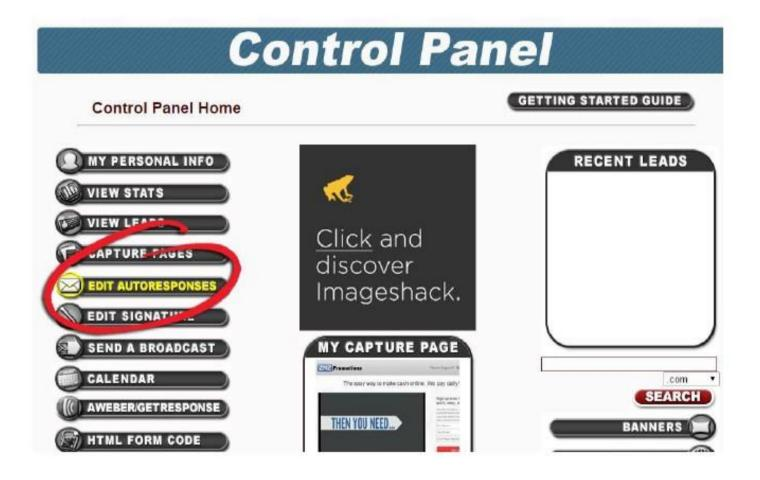
Replace text here with the title of this chapter.



Then click on "Click Here to go to your control panel"







Click on "Edit Autoresponses"







Man	age Autore:	sponses 🕜	D	
	sponse Mes o Response	load me	ssage	⊂, view <mark>©</mark> delete
Group	Day To Send	Subject	1	Í.
- Active Lea	ds Messages			
Active Leads	Send Instantly	~name~, Get Started Right now with IMN	29	
Active Leads	1	Hey, -name- A quick follow up regarding your sign up	700	
Active Leads	2	~name~, Thank you for your interest, are you ready to start earning?	200	
Active Leads	3	Hey ~name~, Are you ready to complete the first step?	200	

Add an Auto Response Message

Messages Available

Group	Day To Send	Subject	
- Active Lea	ds Messages -	Load ALL Active Leads Messages	
Active Leads	Send Instantly	-name-, Get Started Right now with IMN	9
Active Leads	1	Hey, ~name~ A quick follow up regarding your sign up	\$9
Active Leads	2	-name- Thank you for your interest, are you ready to start earning?	* Q

Click on the small edit icon next to the first message in the autoresponder series.



_



ect ~name~, HEY! JUST A FEW MORE STEPS!	
sage	
¹ B <i>I</i> <u>U</u> 44 E E E E E • E • x , x Ω 2 3 2 <i>f</i> ² <i>i</i> ₂ ≥ <i>i</i> ₁ − <i>i T</i> 3 3 − 4 <i>4</i>	Styles • Paragraph • Verdana • 12pt • <u>A</u> • 💇 • 2 🛷 🎲 🛩 🍜 🕹 🕸 🚳 쫉 💺 🚥 🛔 +r== 🗐 🜌
IT YOUR 1ST MESSAGE HERE	
AND PUT ANYTHING YOU WANT!	
YOU SEE BELOW, YOU CAN CUSTOMIZE V	WITH THE FOLLOWING:
ame∾ = Lead's First Name	
<u>name</u> ∾ = Lead's Last Name mail∾ = Lead's Email	
hone - Lead's Phone	1
Upd	date Message

Edit your subject line and message to whatever you want :) ...then click "Update Message"



Step

7

	- Autoro.	sponses 🛛	My Personal Info View Stats		
My Autorespo Add an Auto R		-	Capture Deads Capture Pages Send A Broadcast Edit Autoresponses Aweber/GetResponse	sage	् view 📀 delet
Group Da	ay To Send	Subject	HTML Form Code		1
- Active Leads N	Messages		Change Password		
Active Leads Set	nd Instantly		Billing Banners	30	
Active Leads 1		Hey, ~name~ A quick follow up regarding ;	Campaigns	30 8	
Active Leads 2		~name~, Thank you for your interest, are y	Resources	200	
Active Leads 3		Hey -name-, Are you ready to complete the	Contact Us	120	

- Active Leads Messages - Load ALL Active Leads Messages

Day To Send Subject

Click on "Back to my account""

Group

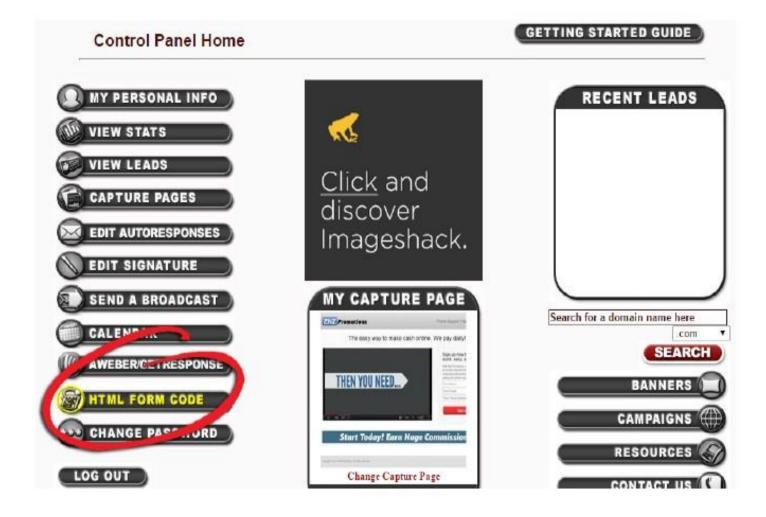




-

_





Click on "HTML Form Code" on the left hand side





-

_



<pre>/ Last Name / Phone / Address / City / State Zipcode Best Time to Call Var 1 Var 2 Var 3 Var 4 Var 5 Var 6 Var 7 Var 8 Var 9 Var 10 ////////////////////////////////////</pre>					Fields To	Use						
Campaign www.www FOR_TRACKING Lead Group Active Leads * Redirect URL HTTP/USEND-THEM-ANYWHERE.COM Update Form Copy the code below ***********************************	✓ Last Nam	e 🖈 Phone	Address	# City	✓ State	Zipcode	Best 7	ime to Call	⊡Var 1	□Vat 2		
Lead Group Active Leads * Redirect UR HTTPUSEND-THEM ANYWHERE.COM Update Form Copy the code balow form methods"POST' actions"http://instanteeneymethork.com/pp*ide"meinform"> first NameSer imput type="text" mass="fmas=" id="fmase"+db>db> imput type="text" mass="fmas=" id="fmase"+db>db> imput type="hidden" mass="redirect" value="http://instanteeneymetholk.com"> imput type="text" mass="redirect" value="http://instanteeneymetholk.com"> imput type="text" mass="redirect" value="http://instanteeneymetholk.com"> imput type="hidden" mass="redirect" value="http://instanteeney	Var 3	Var 4	Var 5	Var 6	Var 7	Var 8	-Var 9		UVer 10			
Redirect URL HTTP://SEND-THEM-ANYWHERE.COM Update Form *form methods*f057* actions*http://instantnoneymethork.com/not/php*ide*mainform** *form methods*f057* actions*http://instantnoneymethork.com/not/php*ide*mainform** *input types*text* meter*fmame* idd=*fmame**ebr>ebr> *input types*text* meter*fmame* idd=*fmame**ebr> *input types*fielden* mame**endif*id=*fmame**ebr> *input type=*fielden* mame**endif*id=*fmame***ebr> *input type=*fielden* mame**spage* value**fitelcod*** *input type=*fielden* mame**spage* value**fitelcod*** *input type=*fielden* mame**spage* value**fitelcod*** *input type=*fielden* mame**spage* value**fitelcod*** *input type=*fielden** *input type	Campaign	eptenal) FOR	RACKING									
Copy the code below <pre> frant Maxedby input type="text" maxed"frame":cbr:cbr:cbr: input type="text" maxed"frame":cbr:cbr: input type="hidden" maxed"group" value="li> input type="hidden" maxed"group" value="li> input type="hidden" maxed"input value="li> input type="hidden" maxed" input value="li> input type="li> input type=li> input type=li> input type=</pre>	Lead	Group Active	Lenda 🔻									
Copy the code below from method="POST" actions"http://instantnoneyneteori.com/std="meinform"> first NameCh> (input type="text" mame="forme" id="forme">(b>/br/>top) (input type="text" mame="forme") (input type="hidden" mame="group" value="it"> (input type="hidden" mame="group" value="it"> (input type="hidden" mame="group" value="it"> (input type="hidden" mame="group" value="it"> (input type="hidden" mame="group" value="it") (input type="stateit" value="babit") (input type="stateit" value="babit") (forme: Flot Name	Redire	et URL HTTP:	SEND-THEM	ANYWHE	RE.COM							
<pre>first Name</pre> first Name first Name first Name first Name		Update F	orm									
<pre>first Name</pre> first Name first Name first Name first Name	Constitue and	halaur		•								
<pre>cinput type="text" make="fname" id="fname">dp>dp>dp>dp>dp>dp>dp>dp>dp>dp>dp>dp>dp></pre>			n#Thttp://in	stantrone	yneteors.	ted.pt	p" ide'na	inform">				
<pre>Fmailtors %input type="text" name="email" id="email">(br) {input type="hidden" name="erup" value="http://instantmoneynet"(k.com"> {input type="hidden" name="gruup" value="1"> {input type="hidden" name="gruup" value="tip" {input type="hidden" name="gruup" value="htmlcode"> {input type="hidden" name="gruup" value="tip" {input type="subeit" value="tip" {input type="tip" {input type="ti</pre>	First Name (b	173	C				Purchastan Carlo					
<pre>cloput type="hidden" neme="redirect" value="http://instantmoneynetictk.com"> cloput type="hidden" neme="group" value="1"> cloput type="hidden" neme="group" value="time" then code"> cloput type="hidden" neme="group" value="time" time" then code"> cloput type="hidden" neme="group" value="time" time" time"</pre>	Enailchro						S					
<pre>cloput type="hidden" name="fd" value="20537"> cloput type="hidden" name="fgree" value="1"> cloput type="hidden" name="spage" value="thelcode"> cloput type="hidden" name="submit"> cloput type="hidden" value="thelcode"> cloput type="submit" value="submit"> cloput type="hidden" name="submit"> cloput type="name" value="thelcode"> cloput type="submit" value="thelcode"> cloput type="submit" value="thelcode"> cloput type="submit" value="submit"> cloput type="submit" value="submit")< cloput type="submit" value="submit"<td>cinput types</td><td>"hidden" name</td><td>"redirect"</td><td>values"ht</td><td></td><td>ntmoneynet</td><td>k.com*s</td><td>3</td><td></td><td></td><td></td><td></td></pre>	cinput types	"hidden" name	"redirect"	values"ht		ntmoneynet	k.com*s	3				
<pre>input type="hiddem" name="spage" value="htnlcode"></pre>	«input type»	"hidden" name	-"id" value-	"20537">								
Preview:	cinput type-	"hidden" name	"spage" val	ue="htmlc	ode">							
Preview: Flist Name		"submit" valu	e="Submit">					1				
First Name	C. C				2							
First Name												
Enal	Preview:		1									
Enal												
	First Name		1	2								

Customize your form and add any other fields you want to it. Place this code anywhere on your site and BOOM! -Now you just need traffic :)



Please Support the Author!

Blackhatshortcuts.com brings you these ebooks absolutely free. But we need your Support to continue our service and bring you more cool stuff.

You can support us by:

Signing Up for an absolutely free Offer by <u>clicking here</u>

